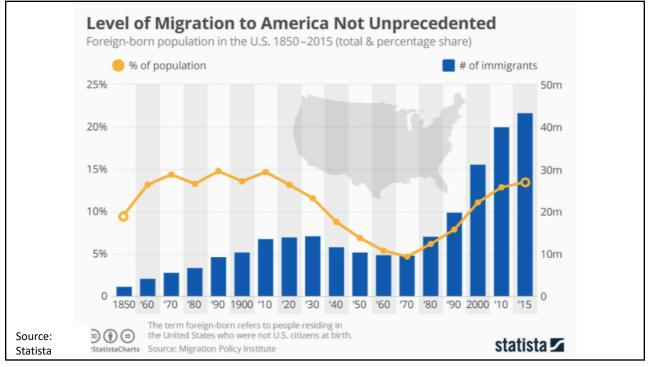
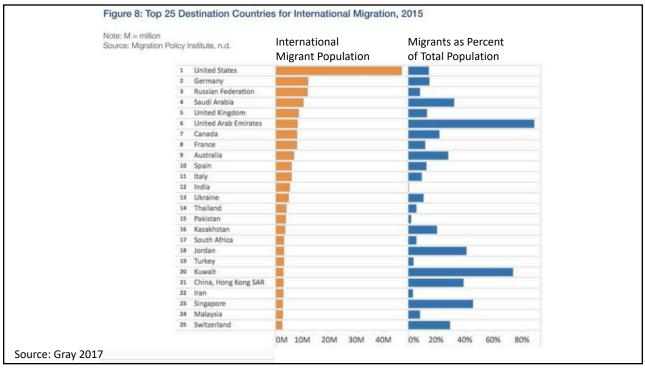



International migrants, 1970–2015 ^[16]			
	Year N	ar Number of migrants	Migrants as a %
			of the world's population
	1970	84,460,125	2.3%
	1975	90,368,010	2.2%
	1980	101,983,149	2.3%
	1985	113,206,691	2.3%
	1990	153,011,473	2.9%
	1995	161,316,895	2.8%
2000 2005 2010 2010 2015 2019	2000	173,588,441	2.8%
	191,615,574	2.9%	
	220,781,909	3.2%	
	248,861,296	3.4%	
	2019	271,642,105	3.5%

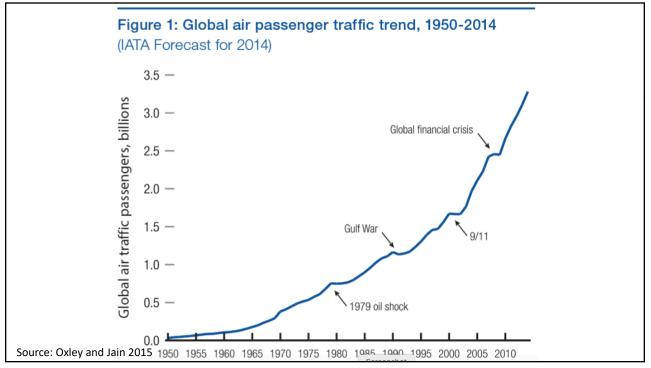


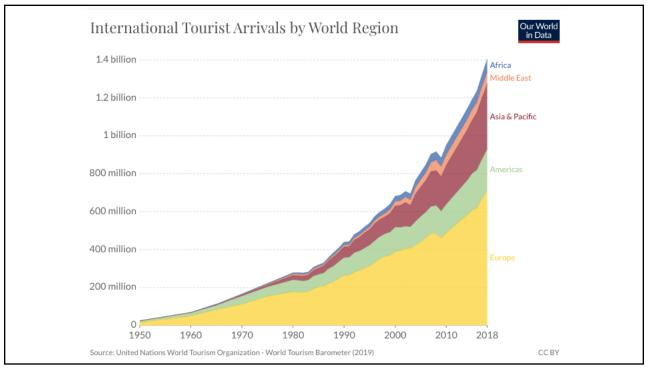


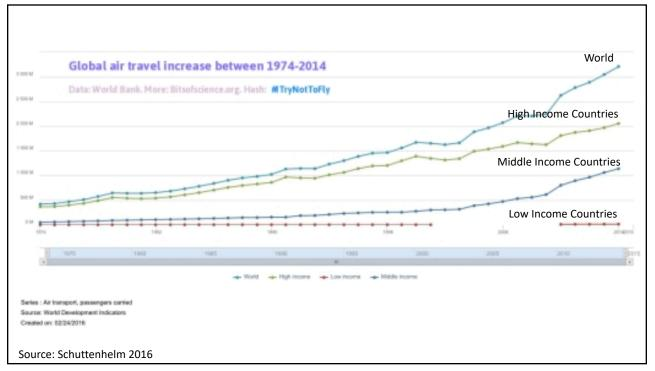


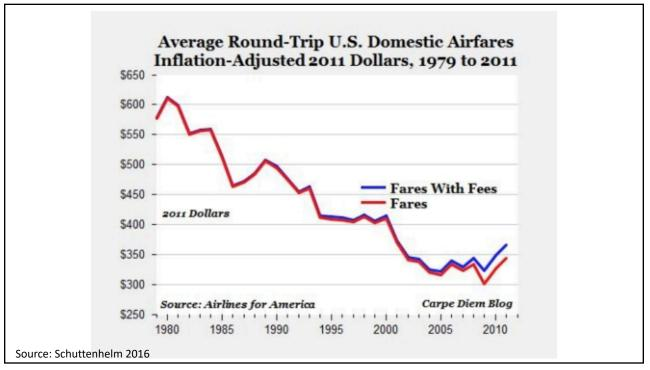
















Comparative Advantage If US & UK differ in what they can produce... Cloth US = Cloth UK = Cloth U

