

Policy Hits and Misses of 2021

Rotary Club of Marin Sunrise January 5, 2022

Geoffrey Woglom Amherst College Professor of Economics (emeritus)



1

1

National Economic Education Delegation



Vision

- One day, the public discussion of policy issues will be grounded in an accurate perception of the underlying economic principles and data.

Mission

 NEED unites the skills and knowledge of a vast network of professional economists to promote understanding of the economics of policy issues in the United States.

NEED Presentations

- Are **nonpartisan** and intended to reflect the consensus of the economics profession.



2

Who Are We?

Honorary Board: 54 members

- 2 Fed Chairs: Janet Yellen, Ben Bernanke
- 6 Chairs Council of Economic Advisers
 - o Furman (D), Rosen (R), Bernanke (R), Yellen (D), Tyson (D), Goolsbee (D)
- 3 Nobel Prize Winners
 - o Akerlof, Smith, Maskin

Delegates: 600+ members

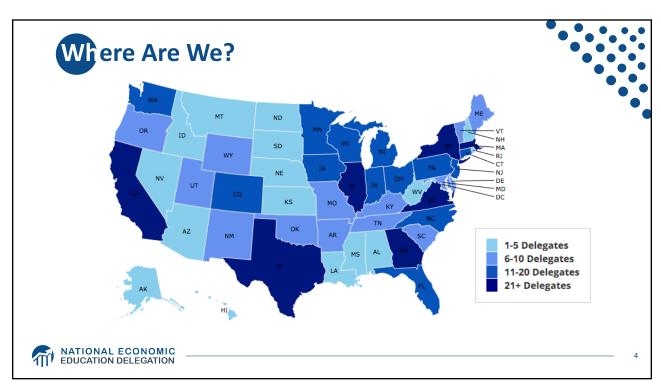
- At all levels of academia and some in government service
- All have a Ph.D. in economics
- Crowdsource slide decks
- Give presentations

• Global Partners: 45 Ph.D. Economists

- Aid in slide deck development



3



4

Available NEED Topics Include:

Economics

- Coronavirus Economics
- US Economy
- Climate Change
- Economic Inequality
- Economic Mobility
- Trade and Globalization
- Minimum Wages

- Immigration Economics
- Housing Policy
- Federal Budgets
- CryptoCurrencies
- Black-White Wealth Gap
- Autonomous Vehicles
- US Monetary Policy



5

Credits and Disclaimer



- This slide deck was authored by:
 - Geoffrey Woglom, Amherst College, emeritus
- Disclaimer
 - NEED presentations are designed to be nonpartisan.
 - It is, however, inevitable that the presenter will be asked for and will provide their own views.
 - Such views are those of the presenter and not necessarily those of the National Economic Education Delegation (NEED).



6

6





Hits: Direct more resources to the mostly poor, young

- 1. Early Child Care & Universal preK in BBB
- 2. Expanded Child Tax Credit in ARP and proposed for 1 more year in BBB.

Misses: The Fed and the Resurgence of Inflation



7

7

Investing in the Young: House Bill



- CBO estimates:
 - Early Child Care: \$273 billionUniversal preK: \$109 billion
- The funding for both Programs start phasing out in 2028



8

James Heckman, Nobelist, in 12/2012"

"The highest rate of return in early childhood development comes from investing as early as possible, from birth through age five, in disadvantaged families. Starting at age three or four is too little too late, as it fails to recognize that skills beget skills in a complementary and dynamic way. Efforts should focus on the first years for the greatest efficiency and effectiveness."

 Caveat: Heckman is not in favor of universal provisions of BBB.





ARE and the Expanded Child Tax Credit



- 1. Eligibility expanded from children aged 16 to 17.
- 2. Increased the maximum benefit from \$2000 per child to \$3600 per child 0-5 years and to \$3000 for other children.
- 3. Made the credit fully refundable and payable monthly.





One Estimate of the Child Tax Credit & Poverty

Effect of Child Tax Credit on Monthly Poverty Rate in November 2021 by Children's Race and Ethnicity

NUMBER OF CHILDREN IN POVERTY

| Children | Pre-COVID Relief | With COVID Relief/ No CTC | With COVID Relief +CTC | Number Moved Out of Poverty (CTC only) | Number Moved Out of Poverty (COVID Relief + CTC) |
|----------|---------------------|------------------------------|---------------------------|---|---|
| All | 14.080.000 | 12.759.000 | 9.007.000 | 3.752.000 | 5.073.000 |
| White | 4.670.000 | 4.236.000 | 2.859.000 | 1.376.000 | 1,811,000 |
| | .,, | ,,===,=== | -,, | .,, | 4 |
| Black | 3,244,000 | 2,904,000 | 2,154,000 | 749,000 | 1,089,000 |
| Latino | 4,947,000 | 4,488,000 | 3,140,000 | 1,348,000 | 1,807,000 |
| Asian | 725,000 | 679,000 | 523,000 | 156,000 | 202,000 |

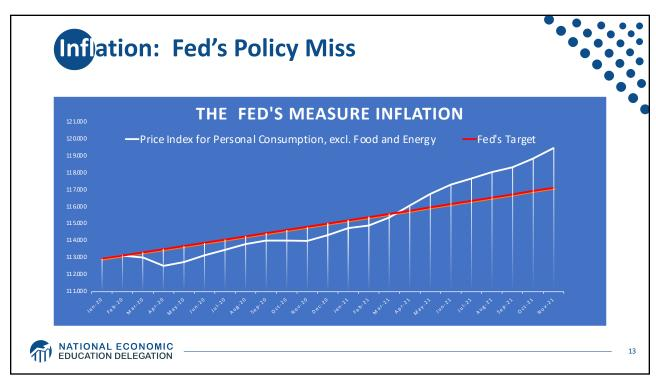
Center on Poverty and Social Policy at Columbia University, Monthly SPM Poverty for November 2021



11

11

Economic & Political Problems Figure 1. Child Credit Amount by Income in 2021 Before and After ARPA Unmarried Taxpayer with One Young Child Credit amount (\$) ① Maximum Benefit | When income is less than \$112,500, the credit equals \$3,600. \$4,000 2 ARPA Phaseout | At \$112,500 of income, the \$3,600 young child credit begins to phase down to the \$2,000 credit amount. The \$1,600 in additional credit is completely \$3,000 phased down (and the credit thus equals \$2,000) when income is \$144,500. \$2,000 3 TCJA Phaseout | At \$200,000 of income, the \$2,000 child credit begins to phase down \$1,000 to \$0 (same as prior law). The credit equals \$0 when income is \$240,000. \$50,000 \$150,000 \$200,000 \$250,000 Sources: CRS calculations based on Internal Revenue Code §24 and P.L. 117-2. NATIONAL ECONOMIC EDUCATION DELEGATION 12



What's at Stake: Inflationary Expectations



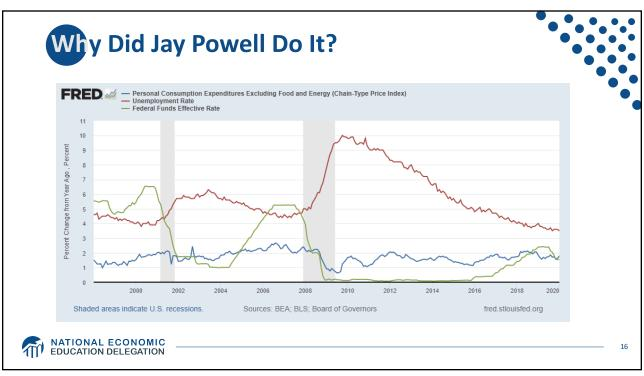
 Monetary Policy is much easier if the people believe that the Fed will achieve its inflation target.

Ben Bernanke (2007):

- "...if inflation expectations respond less than previously to variations in economic activity, then inflation itself will become relatively more insensitive to the level of activity..."
- Paul Volcker put the world into a costly an deep recession in 1982 to bring down inflation and to "anchor" inflationary expectations







Policy Changes under Powell



- In the Fed's dual mandate put more emphasis on the employment goal relative to the inflation goal.
- Inflation goal switched from targeting forecasted *future* inflation to trying to achieve average *realized* inflation of 2.5%



17

17

Fed's December 15th Policy Statement



 The Committee seeks to achieve maximum employment and inflation at the rate of 2 percent over the longer run. In support of these goals, the Committee decided to keep [short-term interest rates the same]. With inflation having exceeded 2 percent for some time, the Committee expects it will be appropriate to maintain this [level of interest rates] until labor market conditions have reached levels consistent with the Committee's assessments of maximum employment.



18



- Professional forecasters, financial markets and the Fed itself think that inflation in 2022 will be slightly above 2.5%
- But, if that changes the Fed will have a difficult choice:
 - a. Raise interest rates a lot (in an election year) stalling the recovery and disrupting financial markets.
 - b. Hold tight as the inflationary expectations Genie gets out of the bottle



19



Any Questions?



Contact NEED: Info@NEEDelegation.org

Submit a testimonial: www.NEEDelegation.org/testimonials.php

Support NEED: www.NEEDelegation.org/donate.php



20

